
Scoresheet Basics


		FENC	ING	Ba	rrag	е		#	1	2	3	4	٧	TS	TR
Tourns	ment.							1							
								2				_			
Round:	Poo	ol:Str	ip:					3							
Referee	:							4							
Club	Name			#	1	2	3	4 5	6	7	8	v	TS	TR	Inc
				1											
				2											
				3											
				4											
				5											
				6											
				7											
				8											
Pool of 4	Pool of 5	Pool of 6	Pool of 7		Pool	of 8			Spec	ial Bou	ıt Orde	ers For	Team	nates	
6 Bouts	10 Bouts	15 Bouts	21 Bouts		28 Bo			Pool of 6	_	ol of 6		Pool			Pool
1-4 2-3 1-3 2-4 3-4 1-2	1-2 3-4 5-1 2-3 5-4 1-3 2-5 4-1 3-5 4-2	1-2 5-3 4-5 1-6 2-3 4-2 5-6 3-6 3-1 5-1 6-4 3-4 2-5 6-2 1-4 Same order for 3 teammates	1-4 5-1 3-5 2-5 4-3 1-6 3-6 6-2 2-4 7-1 5-7 7-3 5-4 3-1 6-5 2-3 4-6 1-2 6-7 7-2 4-7		1-5 6 7-4 4 6-8 8 1-2 7 3-4 3 5-6 2 8-7 5	i-3 3-7 i-7 4-8 i-2 2-6 i-1 3-5 '-5 1-7 i-6 4-6 i-8 8-5 i-4 7-2 i-1 1-3	t	1-4 6-4 2-5 1-2 3-6 3-4 5-1 5-6 4-2 2-3 3-1 1-6 6-2 4-5 5-3 3 pairs of eammates *4, 2*5, 3*6	4 1 2 5 1 3 1 fe	-1 2-5 -2 3-6 -4 4-5 -3 6-2 -6 5-1 -2 6-4 -4 5-3 -6 our		4-5 3 6-7 7- 3-1 1- 4-7 4 2-3 7-		3	2-3 3 7-4 2 6-8 5 1-2 6 7-5 3 4-6 4 1-3 2 8-5 3 4-2 4 1-7

- All fencers must know how scores are recorded so that they can check the accuracy of the scoresheet
- At end of pool, all fencers sign the scoresheet by their name certifying that it is correct
- Keep track of your scores in an app (iOS: FencingRef) or on paper

Name of Opponent	Your Score	Their Score
Total		
Indicator		



- Fencers should know the bout order so that they can review strategy of their next opponent and will be ready to go on strip
- Are you called first or second? Is your opponent left-handed?
- Go to correct end of strip with spare equipment when on deck



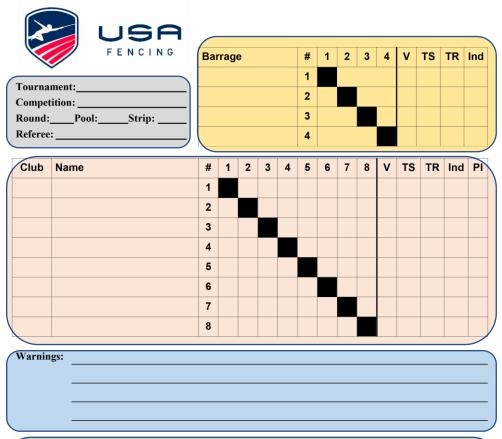
Info Section

Main Section

Barrage Section

Warning Section

Bout Order Section



Pool of 4	Pool of 5	Pool of 6	Pool of 7	Pool of 8	Special Bout Orders For Teammates						
6 Bouts	10 Bouts	15 Bouts	21 Bouts	28 Bouts	Pool of 6	Pool of 6	Pool of 7	Pool of 8			
1-4	1-2	1-2 5-3	1-4 5-1 3-5	2-3 8-3 3-7	1-4 6-4	3-1 2-5	1-2 6-2 1-4	2-3 3-6 8-7			
2-3	3-4	4-5 1-6	2-5 4-3 1-6	1-5 6-7 4-8	2-5 1-2	4-2 3-6	4-5 3-4 2-7	7-4 2-8 5-6			
1-3	5-1	2-3 4-2	3-6 6-2 2-4	7-4 4-2 2-6	3-6 3-4	1-4 4-5	6-7 7-5 5-3	6-8 5-4 3-4			
2-4	2-3	5-6 3-6	7-1 5-7 7-3	6-8 8-1 3-5	5-1 5-6	2-3 6-2	3-1 1-6 6-4	1-2 6-1 8-1			
3-4	5-4	3-1 5-1	5-4 3-1 6-5	1-2 7-5 1-7	4-2 2-3	5-6 5-1	4-7 4-2 7-1	7-5 3-7 5-2			
1-2	1-3	6-4 3-4	2-3 4-6 1-2	3-4 3-6 4-6	3-1 1-6	1-2 6-4	2-3 7-3 2-5	4-6 4-8 6-7			
	2-5	2-5 6-2	6-7 7-2 4-7	5-6 2-8 8-5	6-2 4-5	3-4 5-3	5-1 5-6 3-6	1-3 2-6 8-3			
	4-1	1-4		8-7 5-4 7-2	5-3	1-6		8-5 3-5 1-5			
	3-5			4-1 6-1 1-3				4-2 4-1 7-2			
	4-2	Same order		5-2	3 pairs of	four	3 teammates	1-7			
		for 3			teammates	teammates	1*2*3				
		teammates			1*4, 2*5, 3*6	1*2*3*4		3 teammates			
		1*2*3, 4*5*6						1*2*3			

- Info Section
 - Tournament Name
 - E.g., Summer National Championships
 - Competition
 - E.g., Division II Men's Epee
 - Round
 - Usually only the first round of a tournament is by pool
 - Pool
 - The pool number
 - Strip
 - The strip assigned to the pool
 - Referee
 - The name of the referee(s)



Tourname	ent:		
Competiti	on:		
Round:	Pool:	Strip:	
Referee:			

- Main Section
 - Club
 - The fencers' club, division or country
 - Name
 - The name of the fencer
 - Bout score matrix
 - Numbers assigned to fencers
 - Result tabulation
 - V number of victories
 - TS number of touches scored
 - TR number of touches received
 - Ind Indicate (TS-TR)
 - Pl Place

Club	Name	#	1	2	3	4	5	6	7	8	V	TS	TR	Ind	PI
		1													
		2													
		3													
		4													
		5													
		6													
		7													
		8													

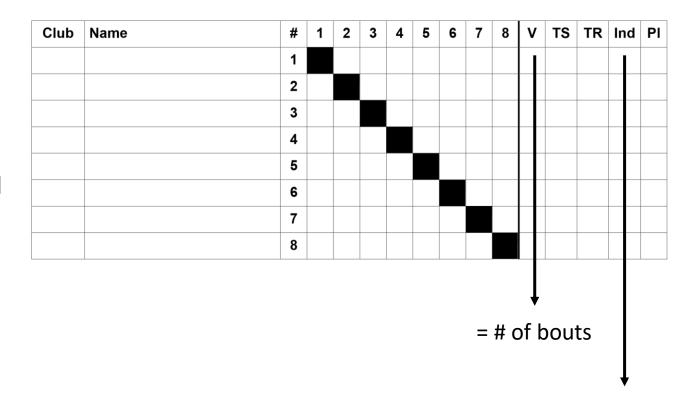
- Main Section (continued)
 - Use fencer number in row & column to keep score
 - Fencer 3 vs Fencer 6
 - Fencer 3's scores recorded in R3C6
 - Fencer 6's scores recorded in R6C3
 - Victories (V)
 - Add the number of victories in the row
 - Touches scored (TS)
 - Add the number of touches scored in the fencer's numbered row
 - Touches received (TR)
 - Add the number of touches received in the fencer's numbered column

Club	Name	#	1	2	3	4	5	6	7	8	V	TS	TR	Ind	PI
		1													
		2													
		3													
		4													
		5													
		6													
		7													
		8													

- Main Section (continued)
 - Indicator (Ind)
 - TS TR
 - Place (Pl)
 - First by victories
 - Then by indicator
 - Then by touches scored
 - If all tied, then it is a tie
 - Not too important in a large tournament as all pool results are aggregated together

Club	Name	#	1	2	3	4	5	6	7	8	V	TS	TR	Ind	PI
		1													
		2													
		3													
		4													
		5													
		6													
		7													
		8													

- Main Section (continued)
 - Math check after completion of pool
 - The victories in the "V" column, when added together, should equal the number of bouts in the pool
 - The indicators in the "Ind" column, when added together, should total zero (0)



- Barrage Section
 - Used for <u>some</u> tied fencers
 - If the final of a tournament is in pool format, the gold medalist must be determined by victories, not by Ind or TS.
 - If <u>not</u> 100% advance to next round, and fencers are tied in all values and the fencers are on the border of advancing, then the tied fencers must fence again. Scores are kept in the Barrage section.

Barrage	#	1	2	3	4	V	TS	TR	Ind
	1								
	2								
	3								
	4								

- Warning Section
 - All penalties awarded by the referee must be written down in this section.
 - Name (or number) of fencer
 - Description of penalty
 - Color of card awarded
 - Yellow, red or black
 - Note: P-card warnings only apply to direct elimination bouts

Warnings:	

- Warning Section (continued)
 - Black cards have additional paperwork
 - Chevy Chase Fencing Club members who receive a black card are asked to leave the club.

Black Ca	rd Information	Form
Recipient Name:	Penalty Duration	FencerNon-Fencer n Recommendation (by referee)
Location: PoolDE's Note Applicable Rule(s):	☐ Exclusion for	Competition (event) Tournament (entire als/Regional/Division)
REFEREE REPORT:		REFERE CHECKLIST: O Notified recipient that he/she has received a Black Card O Noted the Black Card on the score sheet O Call the Head Referee to come to strip with a Black Card Form
HEAD REFEREE REPORT:		HEAD REFERE CHECKLIST: O Reviewed the case with the Referee Informed recipient of the penalty U Explained implications of penalty Allowed recipient to review this form
BOUT COMMITTEE REPORT:		BOUT COMMITTEE CHECKLIST: Submitted to the USA Fencing National Office on (date)
Referee (print name)	Signature	Date
lead Referee (print name)	Signature	Date
Bout Committee Chair (print name)	Signature	Date
Recipient (print name)	Signature	Date

- Bout Order Section
 - Read columns vertically, then left to right
 - Number of bouts = [n*(n-1)]/2
 - No one should fence twice in a row (except pool of 4)
 - 3-minute rest allowed if asked to fence twice in a row (double stripping)

Pool of 4	Pool of 5	Pool of 6	Pool of 7	Pool of 8		Special Bout	Orders For Teamma	ates
6 Bouts	10 Bouts	15 Bouts	21 Bouts	28 Bouts	Pool of 6	Pool of 6	Pool of 7	Pool of 8
1-4 2-3 1-3 2-4 3-4 1-2	1-2 3-4 5-1 2-3 5-4 1-3 2-5 4-1 3-5	1-2 5-3 4-5 1-6 2-3 4-2 5-6 3-6 3-1 5-1 6-4 3-4 2-5 6-2 1-4	1-4 5-1 3-5 2-5 4-3 1-6 3-6 6-2 2-4 7-1 5-7 7-3 5-4 3-1 6-5 2-3 4-6 1-2 6-7 7-2 4-7	2-3 8-3 3-7 1-5 6-7 4-8 7-4 4-2 2-6 6-8 8-1 3-5 1-2 7-5 1-7 3-4 3-6 4-6 5-6 2-8 8-5 8-7 5-4 7-2 4-1 6-1 1-3	1-4 6-4 2-5 1-2 3-6 3-4 5-1 5-6 4-2 2-3 3-1 1-6 6-2 4-5 5-3	3-1 2-5 4-2 3-6 1-4 4-5 2-3 6-2 5-6 5-1 1-2 6-4 3-4 5-3 1-6	1-2 6-2 1-4 4-5 3-4 2-7 6-7 7-5 5-3 3-1 1-6 6-4 4-7 4-2 7-1 2-3 7-3 2-5 5-1 5-6 3-6	2-3 3-6 8-7 7-4 2-8 5-6 6-8 5-4 3-4 1-2 6-1 8-1 7-5 3-7 5-2 4-6 4-8 6-7 1-3 2-6 8-3 8-5 3-5 1-5 4-2 4-1 7-2
	4-2	Same order for 3 teammates 1*2*3, 4*5*6		5-2	3 pairs of teammates 1*4, 2*5, 3*6	four teammates 1*2*3*4	3 teammates 1*2*3	1-7 3 teammates 1*2*3

- Bout Order Section
 - One called first goes to referee's right (unless lefty vs righty, lefty goes left)
 - Fencers are equally on left or right
 - To account for sunlight, unconscious bias of referee
 - Teammates must fence each other first

Pool of 4	Pool of 5	Pool of 6	Pool of 7	Pool of 8		Special Bout	Orders For Teamma	ates
6 Bouts	10 Bouts	15 Bouts	21 Bouts	28 Bouts	Pool of 6	Pool of 6	Pool of 7	Pool of 8
1-4 2-3 1-3 2-4 3-4 1-2	1-2 3-4 5-1 2-3 5-4 1-3 2-5 4-1	1-2 5-3 4-5 1-6 2-3 4-2 5-6 3-6 3-1 5-1 6-4 3-4 2-5 6-2 1-4	1-4 5-1 3-5 2-5 4-3 1-6 3-6 6-2 2-4 7-1 5-7 7-3 5-4 3-1 6-5 2-3 4-6 1-2 6-7 7-2 4-7	2-3 8-3 3-7 1-5 6-7 4-8 7-4 4-2 2-6 6-8 8-1 3-5 1-2 7-5 1-7 3-4 3-6 4-6 5-6 2-8 8-5 8-7 5-4 7-2	1-4 6-4 2-5 1-2 3-6 3-4 5-1 5-6 4-2 2-3 3-1 1-6 6-2 4-5 5-3	3-1 2-5 4-2 3-6 1-4 4-5 2-3 6-2 5-6 5-1 1-2 6-4 3-4 5-3 1-6	1-2 6-2 1-4 4-5 3-4 2-7 6-7 7-5 5-3 3-1 1-6 6-4 4-7 4-2 7-1 2-3 7-3 2-5 5-1 5-6 3-6	2-3 3-6 8-7 7-4 2-8 5-6 6-8 5-4 3-4 1-2 6-1 8-1 7-5 3-7 5-2 4-6 4-8 6-7 1-3 2-6 8-3 8-5 3-5 1-5
	3-5 4-2	Same order for 3 teammates 1*2*3, 4*5*6		4-1 6-1 1-3 5-2	3 pairs of teammates 1*4, 2*5, 3*6	four teammates 1*2*3*4	3 teammates 1*2*3	4-2 4-1 7-2 1-7 3 teammates 1*2*3

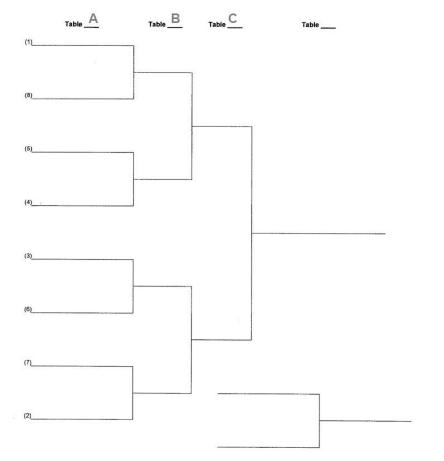
Direct Elimination Tables

DE Table of 8 & 128



Official Scoresheet Direct Elimination of 8

Tournament:	
Competition:	
Date:	





Official Scoresheet

Tournament: _ Direct Elimination of 128 (page 1 of 4)

Table A	Table B	Table C	Table D	
1				
128				
65			1	
64				
33				ľ
96				
97			1	
32				
17				
112		ľ		
81			1	
48		k		
49			-	1
80		ľ		
113			3	
16		,		
9				
120				
73			7	
56		Į.		
41]
88]		
105			J	
24		1		
25				
104]		
89			1	
40		J		
57				,
72]		
121			-	
8				

Direct Elimination Scoresheet 15-touch Bout

Tourna	ament											(Co	m	pe	tit	ior	1:					21222				
Table:			Strip:																								
		86	Yell	Red Card							(Gr	p3	R	ed	C	ar	d			Bla	ack Card					
Seed	Num	Name		1	2	3 4	5	6 7	8	9	1 0	1 1	1 3	1 4	1 1	1 7	1 8	1 2	2	2 2	2 2	2 2	2 6	2 7	2 2 8 9	Score	V/D
		<u> </u>		+	H	+	H	+	+		+		H		+			+			+	$\frac{1}{1}$			+		
			Yell	ow	Ca	ırd			Re	ed	c	ar	d			Gr	p3	R	ed	C	ar	d	·		Bla	ack Card	· · · · · · · · · · · · · · · · · · ·
Refere	e:			Scorekeeper:													pe	er:									

- Tournament Name
 - E.g., Summer National Championships
- Competition
 - E.g., Division II Men's Epee
- Table
 - The round of the DE (vertical column of DE sheet)
- Strip
- The strip assigned to the DE bout
- Seed
 - The seed of each fencer into the DE
- Num
 - The number assigned to the fencer
- Name
 - The name of the fencer
- Referee
 - The name of the referee(s)
- Scorekeeper
 - The name of the scorekeeper

Tourna	ament	1	Competition:																				
Table:			Strip:																				
			Yellow	Yellow Card Red Card Grp3 Red Card Bla											ck Card								
Seed	Num	Name		1 2	3 4	5 6	7 8	9 0	1 1	1 2	1 1	1 5	1 1 6 7	1 8	1 2 9 0	2	2 2 3	2 4	2 2 5 6	2 7	2 2 8 9	Score	V/D
				\parallel	+	+	\parallel	H	t	\parallel	-	-	+		+		+	H	+		+		
# 1	· · · · · · · · · · · · · · · · · · ·		Yellow	Red Card							p3	R	ed	Ca	ard	السال	Bla	<u> </u>					
Refere	e:	, , , , , , , , , , , , , , , , , , , 		Scorekeeper:																			

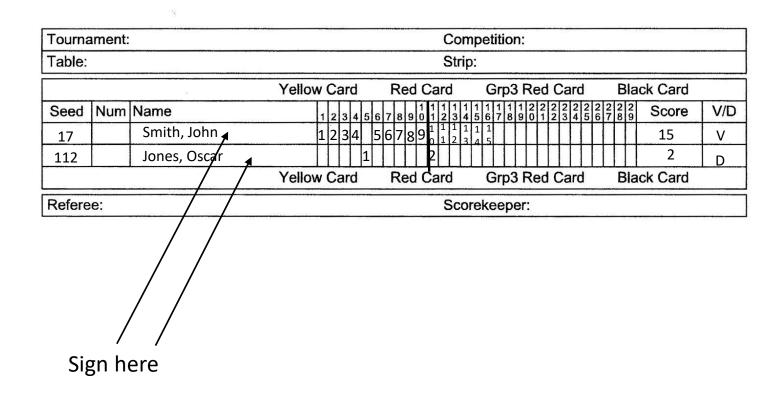
- The fencer listed on the top line goes to the referee's right (unless lefty vs righty, lefty goes left)
- Penalty cards are listed on top for the fencer listed first, on bottom for fencer listed second
- The final score is written in the "Score" column and a "V" or "D" written in the "V/D" column

Tourna	ament:	1	Competition:													
Table:			Strip:													
		8	Yellow Card Red Card Grp3 Red Card Black Card													
Seed	Num	Name	1 2 3 4 5 6 7 8 9 0 1 2 3	V/D												
			Yellow Card Red Card Grp3 Red Card Black Card													
Refere	ree: Scorekeeper:															

- The score is written indicating consecutive touches
- A line is drawn vertically after the last touch in a 3-minute round

Tourna	ament:	The part of the pa	C	Competition:													
Table:			Strip:														
		·	Yellow Card Red Card Grp3 Red Card Black Car														
Seed	Num	Name	1234567890112	1 1 1 1 1 1 1 1 2 2 2 2 2 2 2 2 2 2 2 3 4 5 6 7 8 9 0 1 2 3 4 5 6 7 8	Score	V/D											
17		Smith, John	1234 56789 1 1		15	V											
112		Jones, Oscar	1 2		2	D											
			Yellow Card Red Card	d Grp3 Red Card B	lack Card												
Refere	e:		S	Scorekeeper:													

- Both fencers must sign the scoresheet certifying that it is correct
- The winner brings the DE scoresheet to the bout committee and may be asked to bring another scoresheet to the referee (or pod person)



Direct Elimination Scoresheet

10-touch Bout For Veteran and Youth-10

Tourna	ament:									Co	m	pe	titi	on	ı:									
Table:			Strip:																					
			Yellow Car		Red Card							Gr	p3	R	ed	IC	ar	d			Bla			
Seed	Num	Name		1	2	3	4	5	6	7	8	9	1 0	1	1 2	3	1 4	1 5	1 6	1 7	1 8	1 9	Score	V/D
			V "	ļ						Ļ				Ĺ					Ļ					
Refere			Yellow Car	Red Card Grp3 Red Card Black Consideration Scorekeeper:													ack Card							

Questions?